# Capacity needs of Parties with respect to the Headline Indicators of the Monitoring Framework of the Kunming-Montreal Global Biodiversity Framework

SBSSTA 26 11 May 2024

## Methodology

#### Online capacity needs assessment survey

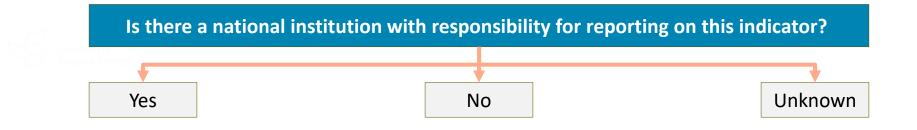
- CBD Notification 2024 013
- February April
- English, French, Spanish

Region	Responses
Africa	11 (25%)
Americas	12 (27%)
Asia	8 (18%)
Europe	11 (25%)
Oceania	2 (5%)
World	44











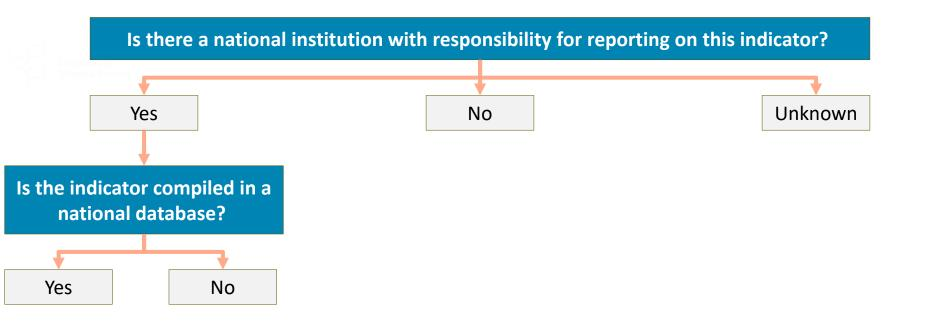


## Is there a national institution with responsibility for reporting on this indicator?

All Parties 44 37 1.00 Parties that responded "Yes" Proportion of respondents All indicators Average of 53% Indicators with methodology Average of 63% 0.25 Indicators without methodology Average of 43% 0 00 A.1 A.2 A.3 A.4 B.1 C.1 C.2 D.1 D.2 D.3 22 3.1 9.1 9.2 10.1 10.2 12.1 15.1 18.1 18.2 21.1 1.1 5 1 6.1 71 7.2 Headline Indicator Yes No Unknown

Convention on Biological Diversity



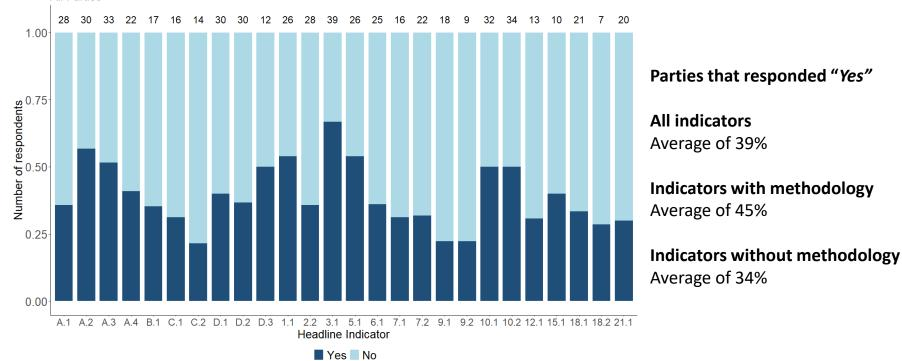






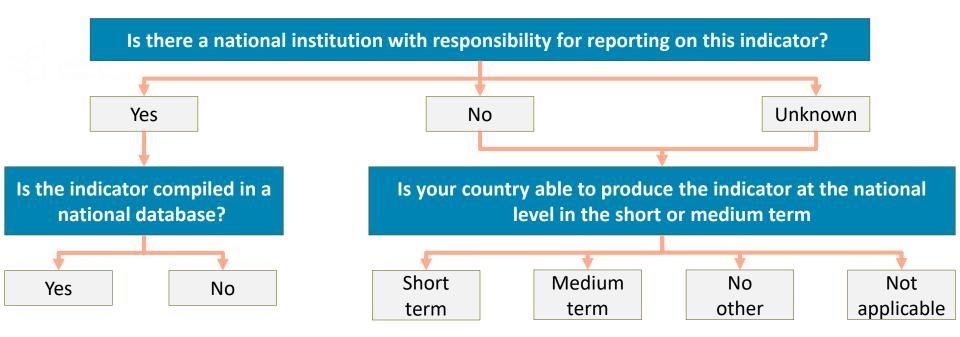
## Is the indicator compiled in a national database

All Parties







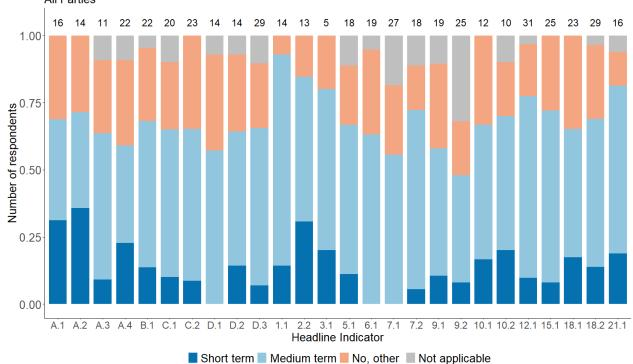






### Is your country able to produce the indicator in the short or medium term

All Parties



## Convention on Biological Diversity

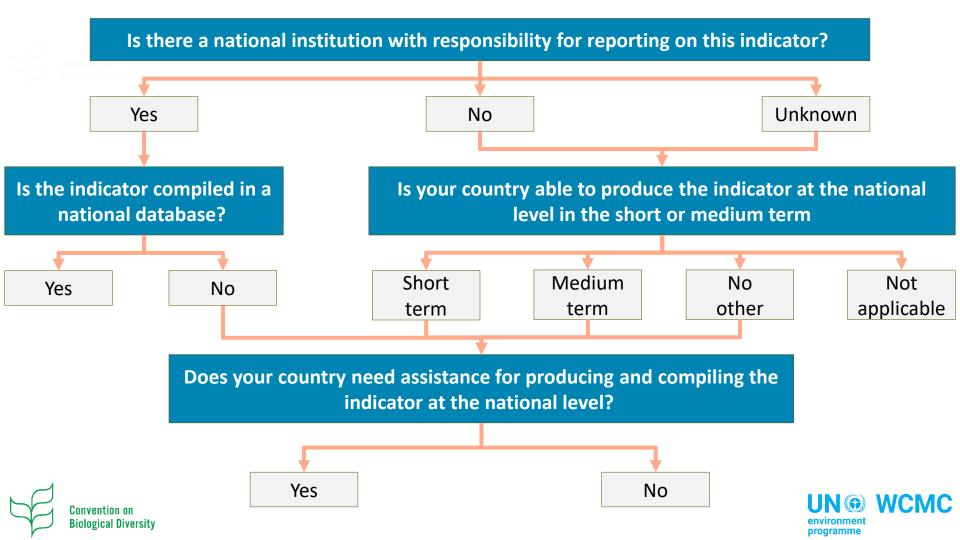


All indicators

Average of 14% in the short term Average of 54% in the medium term

Average of 25% unable

Average of 7% not applicable

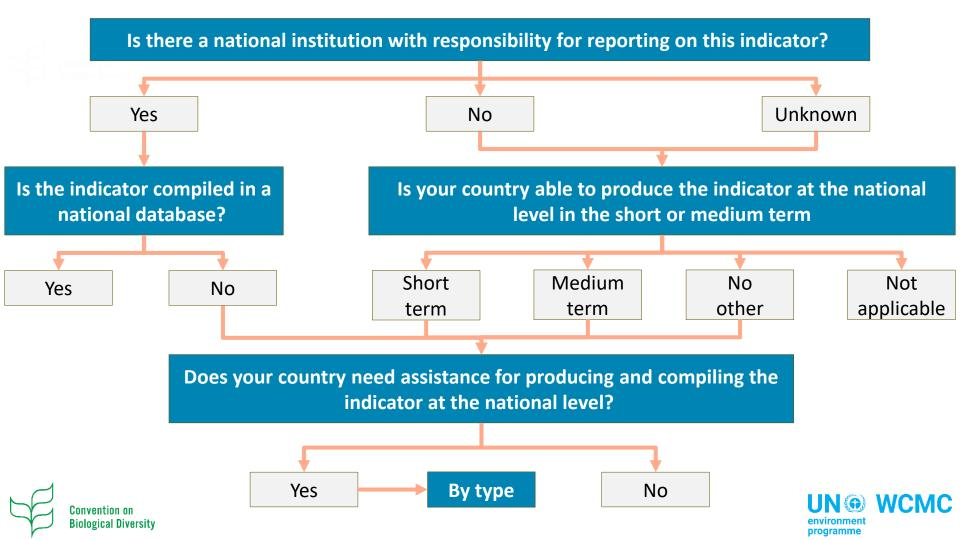


## Does your country need assistance for producing and compiling the indicator

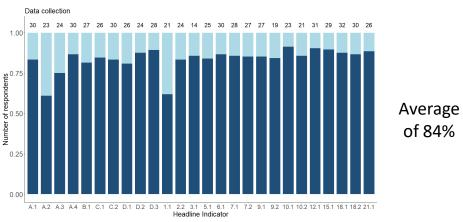
All Parties 44 1.00 Parties that responded "Yes" Proportion of respondents **All indicators** Average of 64% Indicators with methodology Average of 59% 0.25 Indicators without methodology Average of 70% 0.00 A.1 A.2 A.3 A.4 B.1 C.1 C.2 D.1 D.2 D.3 1.1 22 31 7.2 9.1 9.2 10.1 10.2 12.1 15.1 18.1 18.2 21.1 5 1 61 71 Headline Indicator Yes No Not applicable

Convention on Biological Diversity

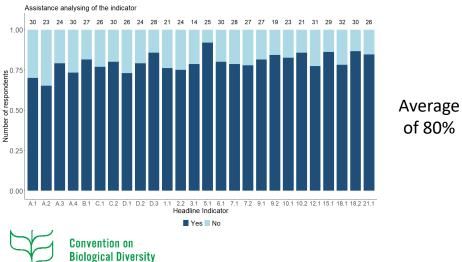




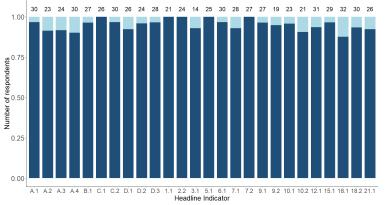
## Type of assistance required for producing and compiling the indicator



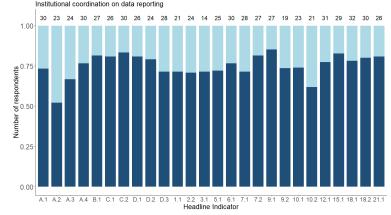
Yes No



Training on the methodology for compiling the indicator at the national context



#### Yes No



Yes No

Average of 75%

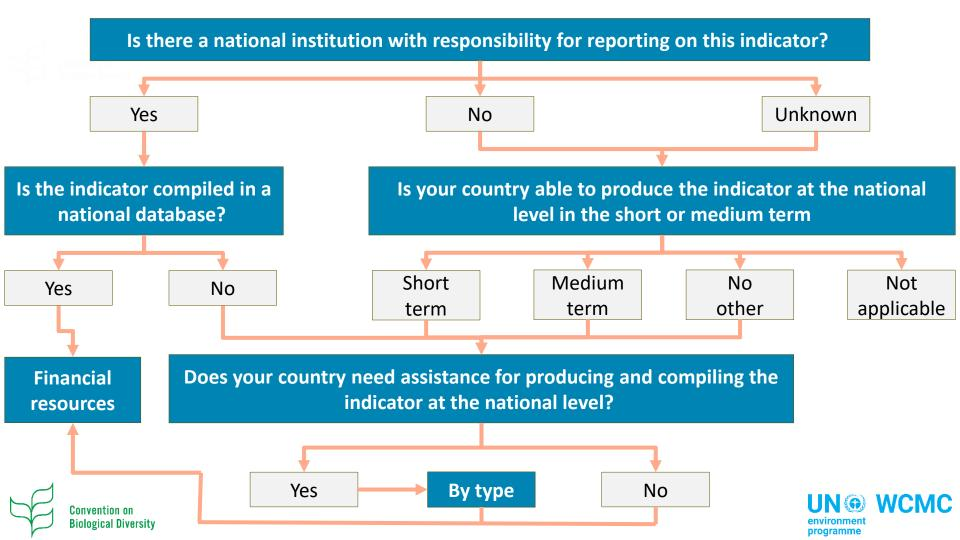
UN 1 WCMC

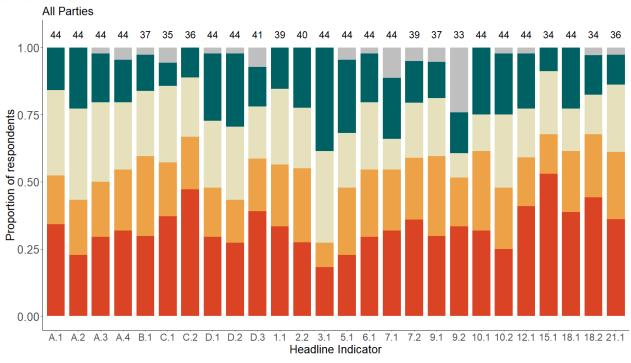
environment

programme

Average

of 95%





#### All indicators

Average of 34% not available Average of 23% far from sufficient Average of 24% not quite sufficient Average of 19% sufficient

None available Far from sufficient Not quite sufficient Sufficient Not applicable





## Key messages

There are headline indicators for which Parties indicate there is sufficient national capacity.

• These indicators have an established methodology and a champion institution

Many Parties indicated capacity gaps in producing some headline indicators

- These indicators do not have an established methodology
- Further work is still required (Annex II of <u>CBD/SBSTTA/26/2)</u>

There is a need to mobilize resources from all sources to support Parties and relevant organizations in the implementation of these national monitoring systems



