Presentation on accessing OECD database

 This presentation provides guidance on how to access data through the online OECD.Stat Extract tool, and how to download and manage activity-level data to perform more detailed analysis.

http://stats.oecd.org

How to personalize the database

- To choose how the different variables are presented in your table, you can change the dimensions (rows and columns) of the table by clicking on the icon and selecting the "Layout" option.
- To alter the dimensions of specific variables (e.g. the time period shown), click on the icon and select the "Selection" option.

2. Click

1. Click

Access OECD database

Ireland



Click here to Login | Contact us | User Guide English | F Search **Getting Star**

280 61

220 54

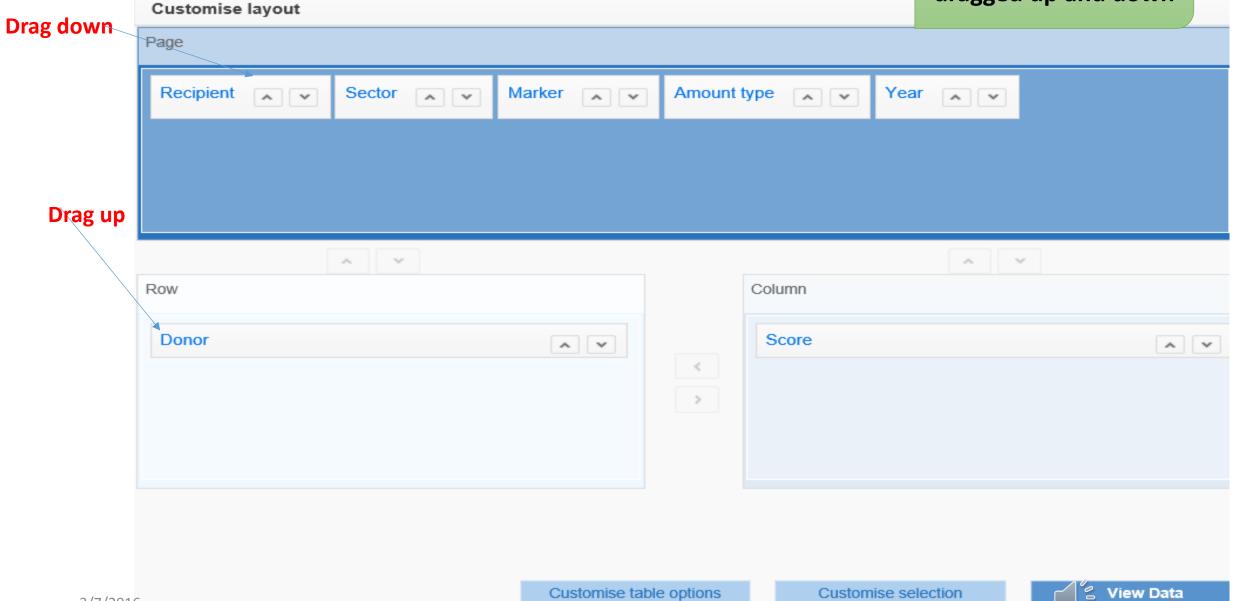


0.15

41 74

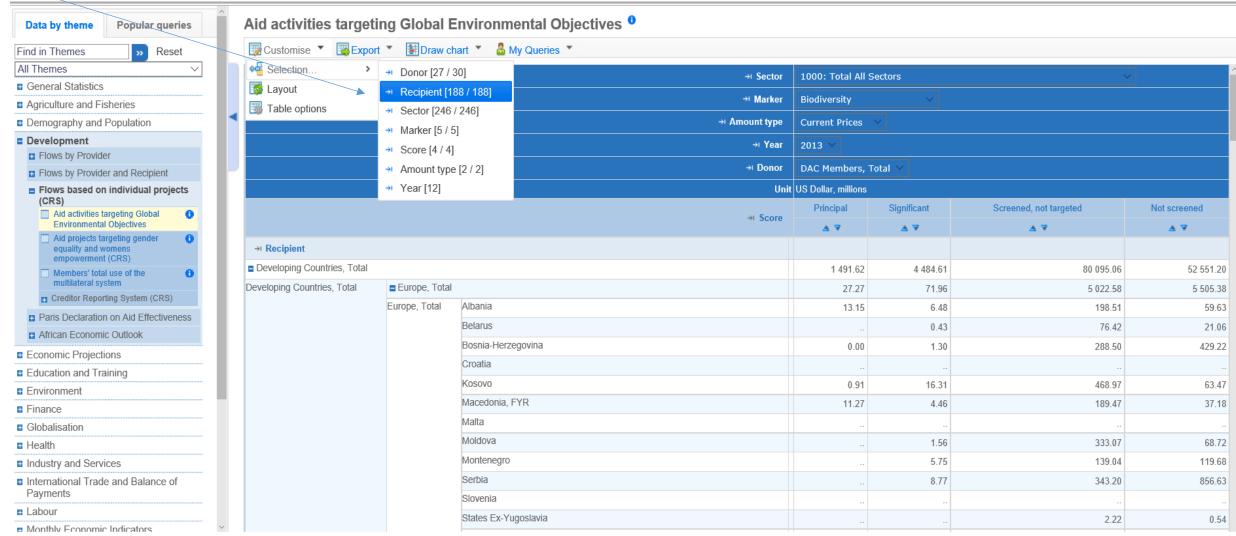
How to customize layout?

Any categories can be dragged up and down



How to select recipients?

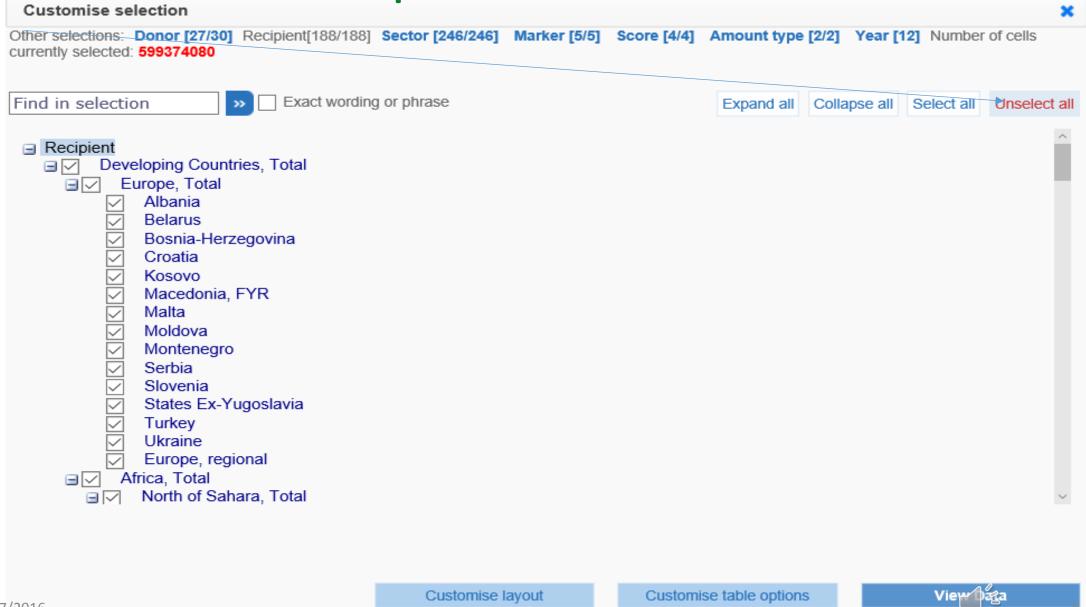
Select



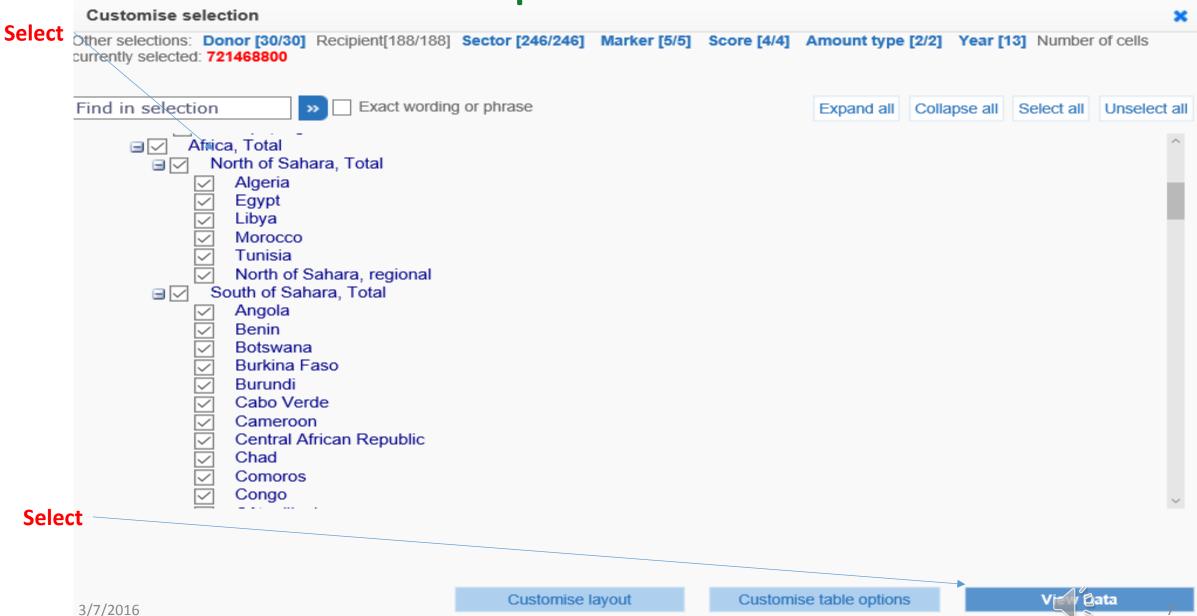


Unselect recipients

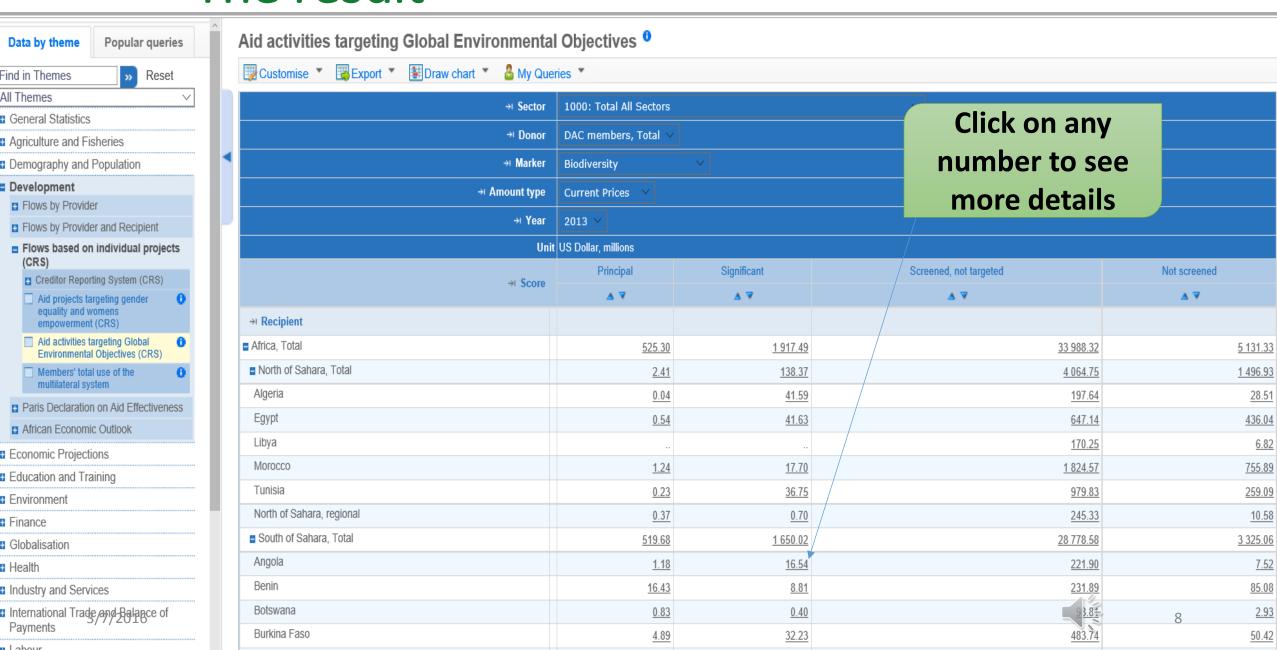
Select



Select the recipients



The result



Details

Microdata for Aid activities targeting Global Environmental Objectives

Click here to download into Excel

🕹 Downloa

Selected Dimensions:

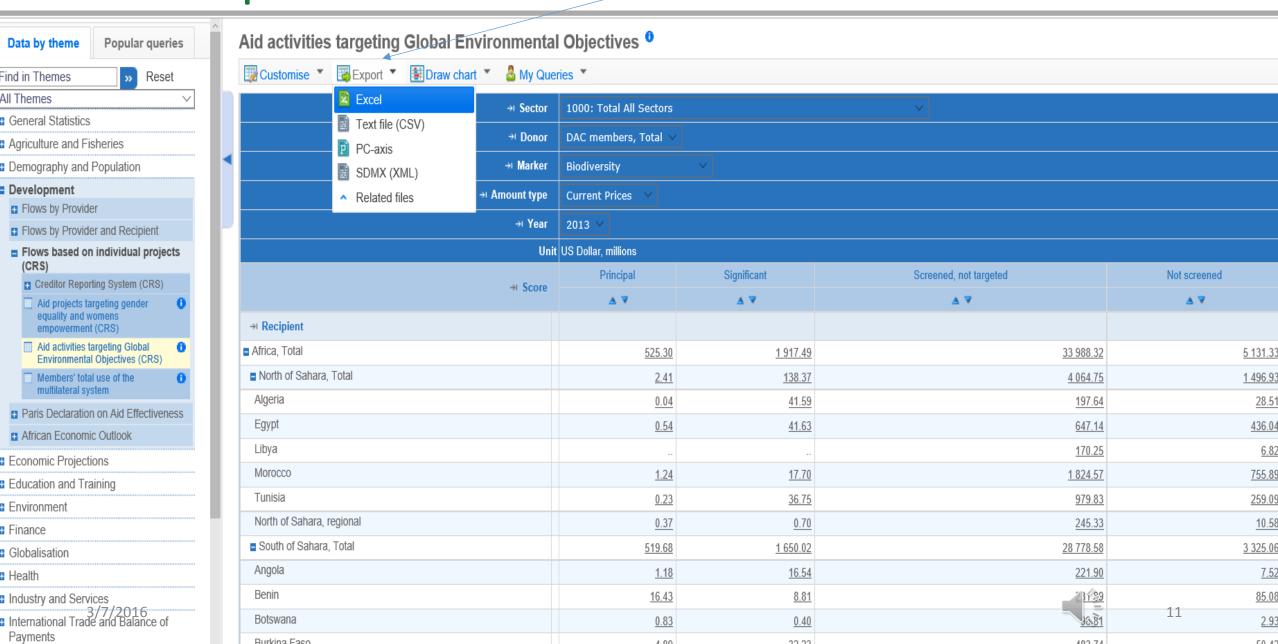
Donor: DAC members, Total / Recipient: Angola / Sector: Total All Sectors / Marker: Biodiversity / Score: Significant / Amount type: Current Prices / Year: 2013

Donor	Recipient	Sector	Marker	Score	Amount type	Year	DonorNameE	AgencyNameE	
∆ ₹	∆ ₹	∆ ₹	Δ ₹	Δ ₹	Δ ₹	Δ ₹	Δ ₹	∆ ₹	
Germany	Angola	Forestry development	Biodiversity	Significant	Current Prices	2013	Germany	Bundesministerium für Wirtschaftliche Zusammenarbeit und Entwicklung	2013
ltaly	Angola	Agricultural development	Biodiversity	Significant	Current Prices	2013	Italy	Local administration	2013
Korea	Angola	Fishery development	Biodiversity	Significant	Current Prices	2013	Korea	Korea International Cooperation Agency	2013
Portugal	Angola	Forestry development	Biodiversity	Significant	Current Prices	2013	Portugal	Miscellaneous	2011

Selected details on Excel

A3		v	< _/	fx 6																٧
	A	В	С	D E		F	G	Н		J	K	L	М	N	0	Р	Q	R	S	A
1	DONOR	RECIPIENT	SECTOR	MARKER SCOR	E /	AMOUNT	ITIME	DonorNar	n Agency Na	CRSid	ProjectNu	Recipient	RegionCod	RegionNa	IncomeGr	FlowCode	FlowNam	eAid_T	Aid_T_Des	US
2	5	225	31220	10	1	A	2013	Germany	Bundesmi	2.01E+09	2.01E+08	Angola			LDCs	11	ODA Gran	C01	Project-typ	0
3	6	225	31120	10	1	A	2013	Italy	Local adm	2.01E+09	CS2013B1	Angola			LDCs	11	ODA Gran	C01	Project-typ	5
4	742	225	31320	10	1	A	2013	Korea	Korea Inte	2.01E+09	2.01E+12	Angola			LDCs	11	ODA Gran	C01	Project-typ	
5	9	225	31220	10	1	A	2013	Portugal	Miscellane	2.01E+09	9507	Angola			LDCs	11	ODA Gran	C01	Project-typ	3
6	302	225	12262	10	1	A	2013	United Sta	Agency fo	2.01E+09	76_42289	Angola			LDCs	11	ODA Gran	C01	Project-ty:	

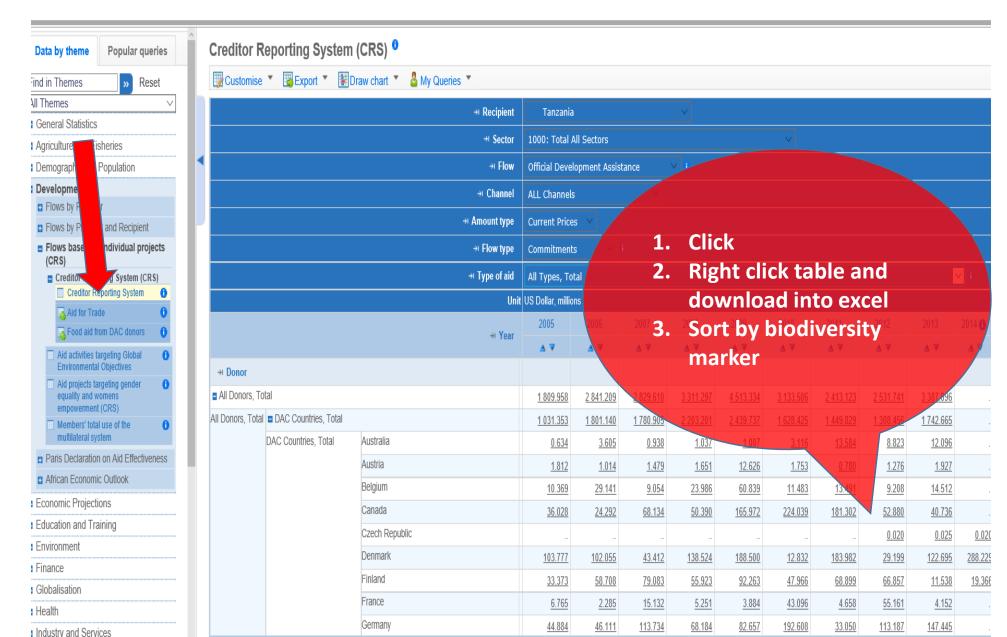
Export into Excel the customized table



Export into Excel the customized table cont.

2	Dataset: Aid activities targeting Global Environmental Objectives								
3	Sector	1000: Total Ali :	Sectors						
4	Donor	DAC members, Total							
5	Marker	Biodiversity							
6		Current Prices							
7		2013							
8	Unit	US Dollar, milli							
	Score	Principal	Significant	Screened, not targeted	Not screened				
9				tal gotoa					
10	Recipient								
11	Africa, Total	525.296666	1917.486599	33988.32313	5131.327118				
12	North of Sahara, Total	2.411935	138.374798	4064.754247	1496.929627				
13	Algeria	0.035092	41.594542	197.644878	28.505153				
14	Egypt	0.539926	41.632736	647.1364	436.036709				
15	Libya			170.245838	6.820918				
16	Morocco	1.237345	17.695768	1824.569721	755.89296				
17	Tunisia	0.234243	36.75311	979.830036	259.090982				
18	North of Sahara, regional	0.36533	0.698642	245.327375	10.582901				
19	South of Sahara, Total	519.679127	1650.021789	28778.57739	3325.056842				
20	Angola	1.184174	16.53808	221.89694	7.521088				
21	Benin	16.4334	8.808966	231.894469	85.077797				
22	Botswana	0.834646	0.4	98.80505	2.934852				
23	Burkina Faso	4.89073	32.227781	483.741344	50.422178				
24	Burundi	3.000633	50.264189	313.511455	11.295051				
25	Cabo Verde	0.221654	0.657537	328.086998	13.722659				
26	Cameroon	3.924187	84.176043	212.588581	162.002107				
27	Control African Populatio	1070000		40.4.000000	4/.				

How to access data of the Creditor Reporting System (CRS)?



How to modify data of the Creditor Reporting System (CRS)?

 To customize the layout, to choose the different variables or to alter the dimensions of specific variables, please follow the steps described above.